

Stage 1 06/21/14





SCENARIO: hide and seek revisited

START POSITION: Facing downrange, Standing anywhere in shooting area, Hands relaxed. Handgun loaded and holstered as per ready condition in rule 8.1.1 & 8.1.2

STAGE PROCEDURE: ON SIGNAL; engage all targets from within the shooting area.

Note: Walls cannot be used for support.

STRINGS:

SCORING: 28 rounds, 140 Pts. Comstock

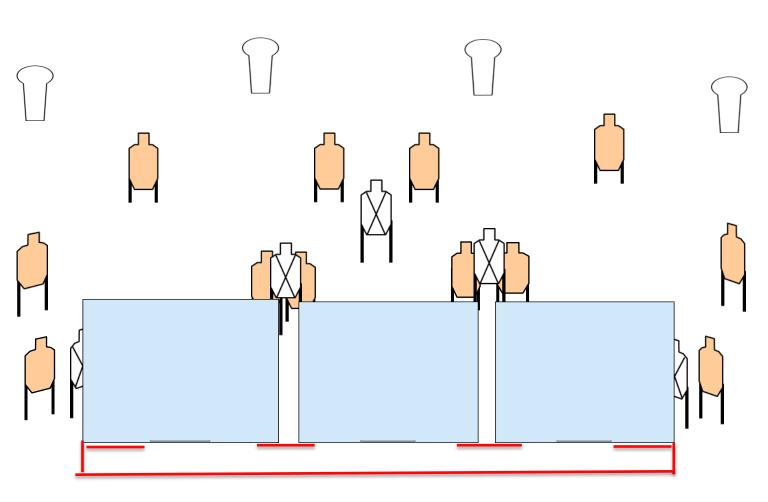
TARGETS: 12 Metric, 4 poppers

SCORED HITS: Best 2 per paper, drop steel

START-STOP: Audible - Last shot

PENALTIES: Per current edition USPSA

BERM





Stage 2 06/21/14



Course Designer. Robert Standing

SCENARIO; ok, here's where Robert put all the no shoots

START POSITION: Standing in box A, facing down range, hands relaxed by sides. Gun holstered and loaded per 8.1.1 & 8.1.2

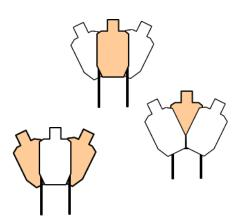
STAGE PROCEDURE: At signal: from box A, engage all targets with 2 shots each.

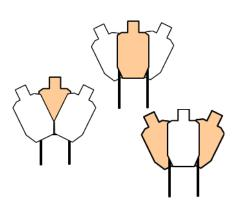
STRINGS:

SCORING: 16 rounds, 80 Pts. Virginia

TARGETS: 8 metric

SCORED HITS: Best 2 per target
START-STOP: Audible - Last shot
RULES: Per current edition USPSA





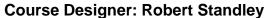


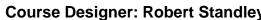


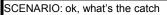
Music City Tactical Shooters

USPSA Match

Stage 3 06/21/14







START POSITION: Facing downrange, Standing anywhere within the shooting area, Gun loaded and holstered per 8.1.1 & 8.1.2

STAGE PROCEDURE: AT SIGNAL, Engage targets from within shooting area.

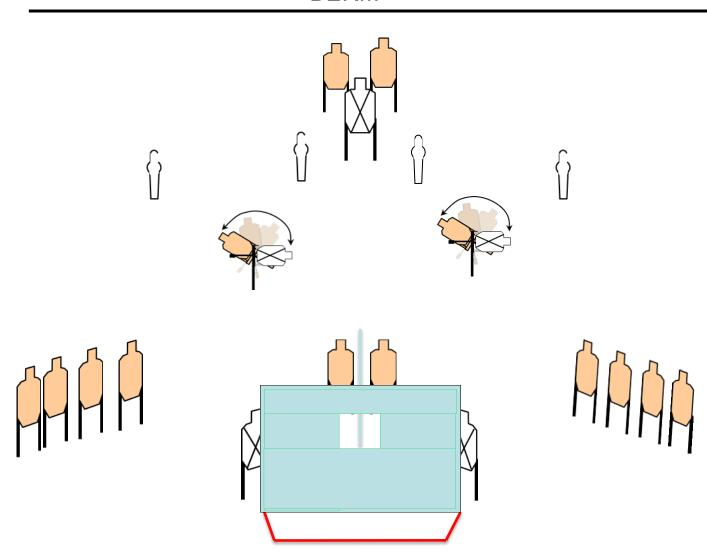
STRINGS:

SCORING: 32 Rounds, 160 Pts. Comstock

TARGETS: 14 metric 4 poppers SCORED HITS: Best 2, DROP steel START-STOP: Audible - Last shot

Per current edition USPSA RULES:

BERM





Stage 4, 06/21/14

Course Designer: Robert Standley

SCENARIO: Escape from

START POSITION: Standing relaxed, facing downrange, Anywhere within shooting area. Handgun loaded and holstered per rule 8.1.1 & 8.1.2

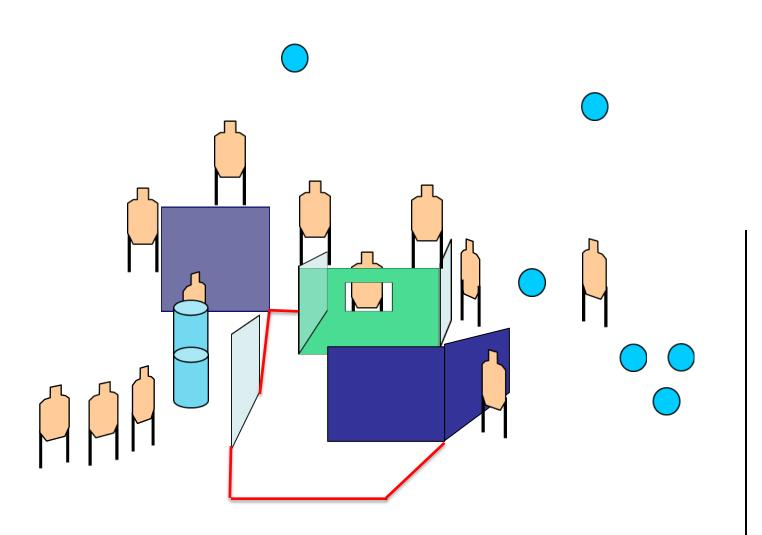
STAGE PROCEDURE: ON SIGNAL; Engage targets within shooting area.

STRINGS:

SCORING: 30 rounds, 150 Pts. Comstock

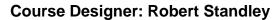
TARGETS: 12 metric, 6 steel

SCORED HITS: Best 2 hits, drop steel. START-STOP: Audible - Last shot Per current edition USPSA RULES:





Stage 5 06/21/14





SCENARIO: Robert's Woods long range standards

START POSITION: Standing in box A, facing down range, hands relaxed by sides. Gun holstered and loaded per 8.1.1 & 8.1.2

String One: On signal, From box A Engage T1 with 4 rounds, Right hand

String two: On signal, from box A, engage T2-T4 with 2 rounds each freestyle, perform a mandatory reload and from box A reengage T2-T4 with 2 rounds each freestyle.

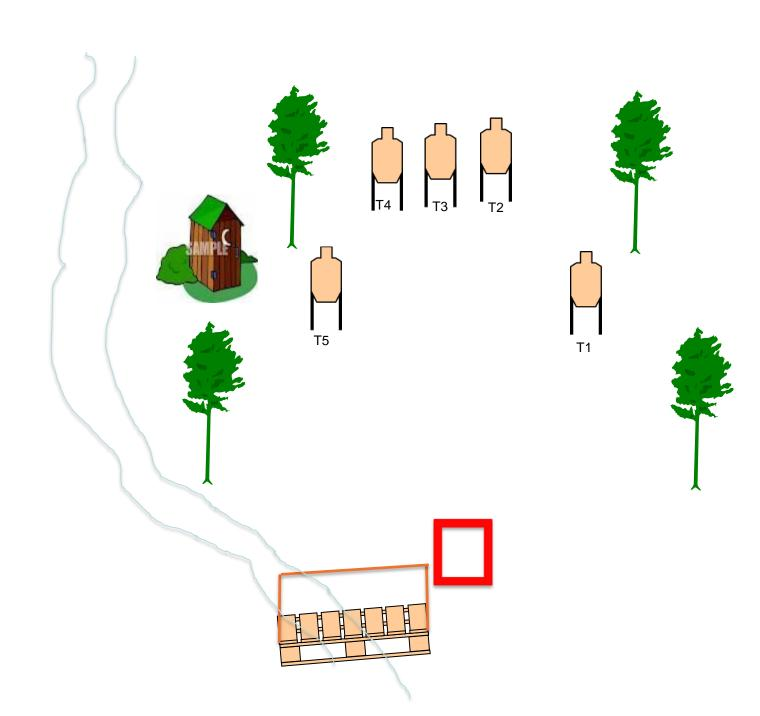
String three: On signal, from box A Engage T5 with 4 round Left hand only.

STRINGS:

SCORING: 20 rounds, 100 Pts. Virginia

TARGETS: 5 Metric SCORED HITS: 4 PER PAPER START-STOP: Audible - Last shot RULES:

Per current edition USPSA





CM 99-12

Take Your Choice

RULES: Practical Shooting Handbook, Latest Edition COURSE DESIGNER: Skipper Songy

START POSITION: Standing in Box A, index finger and thumb of each hand touching, with hands placed flat on barricade at eye level. Handgun is loaded and holstered as per ready condition in rule 8.1.1 and 8.1.2.

STAGE PROCEDURE

Engage only T1-T3 from the left side of the barricade and only T4-T6 from the right side of the barricade. Upon the start signal, from Box A engage only the appropriate targets from one side of the barricade then make a mandatory reload and from Box A engage only the appropriate targets from the remaining side of the barricade.

SCORING

SCORING: Comstock, 12 rounds, 60 points

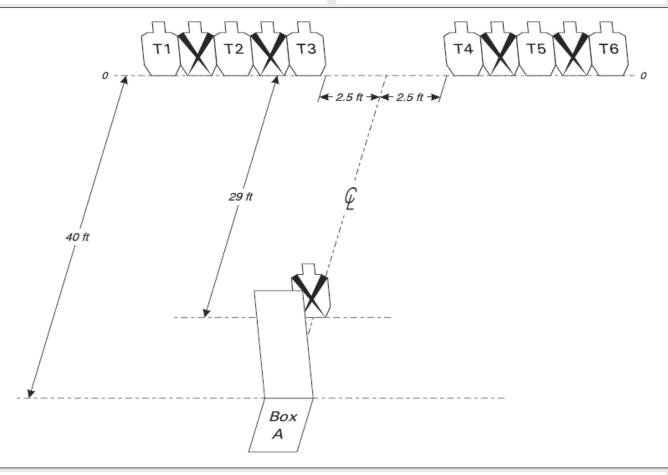
TARGETS: 6 IPSC SCORED HITS: Best 2/paper START - STOP: Audible - Last shot

PENALTIES: Per current edition USPSA Practical

Shooting Handbook.

Failure to perform mandatory reload will result in one procedural penalty

per shot fired.



SETUP NOTES: Set targets to 5 feet high at shoulders with targets butted together. Shooting box is 2 feet by 3 feet behind barricade 2 feet wide and 6 feet high. Center no-shoot in front of barricade on centerline of stage.

